

# **PLANETARY MIXER BE-20**

Floorstanding unit with 20 lt./ 20 qt. bowl.





## SALES DESCRIPTION

"C" models, equipped with attachment drive for accessories.

"I" models with stainless steel column.

Professional food mixer for preparing dough (bread, cake...), egg whites (soufflés, meringue...), sauces (mayonnaise...) and minced meat mixtures.

- Powerful three-phase motor controlled by highly reliable electronic speed variator technology, which enables the mixers to be connected to a single-phase electrical mains supply.
- √ 0-30 minute electronic timer and continuous operation option.
- ✓ Acoustic alarm at end of cycle.
- ✓ Electronic speed control.
- ✓ Equipped with a safety guard.
- ✓ Lever operated bowl lift.
- ✓ Double micro switch for bowl position and safety guard.
- √ Safeties off indicator.
- Reinforced waterproofing system.
- Stainless steel legs.
- √ Strong and resistant bowl.
- √ Easy to maintain and repair.
- ✓ UNE-EN 454/2015 compliant.

## INCLUDES

- Stainless steel bowl.
- √ Beater spatula for soft dough.
- √ Spiral hook for heavy dough.
- ✓ Balloon whisk.

### **OPTIONAL**

- Attachment drive for accessories.
- Option of stainless steel column.
- □ 10-litre/10qt. reduction equip-
- ment (bowl + tools).
- ☐ Bowl transport trolley.
- Base kit with wheels for ease of moving and storing the mixer.

#### Accessories

- □ Vegetable preparation attachment CR-143
- Meat mincer attachment HM-71
- Potato masher attachment
- P-132
- Bowls for planetary mixers
- □ Reduction equipments
- Bowl transport trolleys
- Base kit with wheels

#### **SPECIFICATIONS**

Bowl capacity: 20 I

Bowl dimensions: 333 mm x 296 mm

Capacity in flour (60% water): 6 Kg

Timer (min-max): 0 ' - 30 ' Tool speed: 95-392 rpm

Planetary speed: 42-175 rpm

Total loading: 900 W
Electrical connection: --

#### External dimensions (WxDxH)

- √ Width: 520 mm
- ✓ Depth: 733 mm
- √ Height: 1152 mm

Net weight: 89 Kg

Noise level (1m.): <75 dB(A) Background noise: 32 dB(A)

## AVAILABLE MODELS

1500220	Food mixer BE-20 230/50-60/1
1500223	Food mixer BE-20I 230/50-60/1
1500221	Food mixer BE-20C 230/50-60/1
1500225	Food mixer BE-20 120/50-60/1
1500227	Food mixer BE-20 400-440/50-60/3
1500228	Food mixer BE-20C 400-440/50-60/3
1500232	Food mixer BE-20 208-240/50-60/1
1500236	Food mixer BE-20I 120/50-60/1

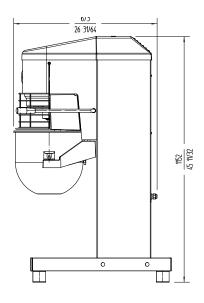


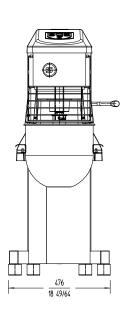


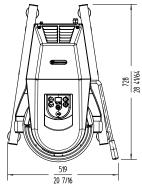


# PLANETARY MIXER BE-20 Floorstanding unit with 20 lt./ 20 qt. bowl.











#### www.sammic.co.uk

Food Service Equipment Manufacturer Unit 2, Trevanth Road Troon Industrial Park LE4 9LS - Leicester

uksales@sammic.com Tel.: +44 0116 246 1900



Project	Date
Item	Qty